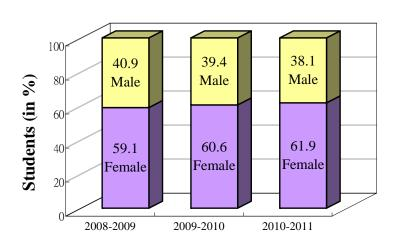
New Student Survey in Capsule 2010-2011

This survey is conducted through web interface every year during the University-Life Workshop. First-degree intake students are asked to complete the questionnaire when they attend one of the Workshop sessions.

A total of 1,452 students responded to the Survey, representing a response rate of 87.8% (1,452 out of 1,659), compared with 88.3% of last year. Below is the summary of the data collected.

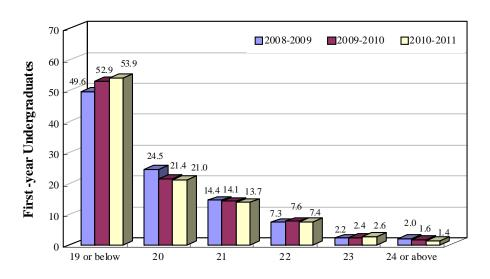
Sex Profile



Academic Year

Like the past few years, the 2010-2011 FYFD cohort has more female than male. The ratio of male to female is 1:1.62 (1:1.54 in 2009-10)

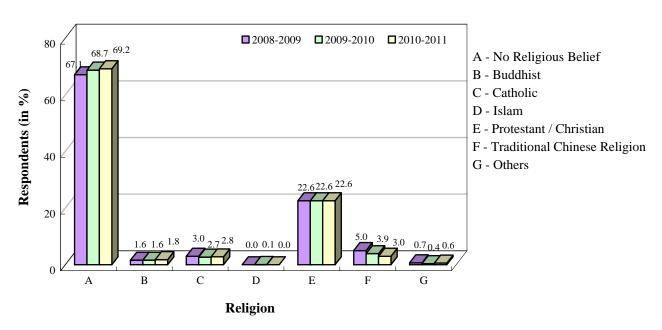
Age Profile



The majority of the respondents (74.9%) are aged 20 or below (74.3% in 2009-10).

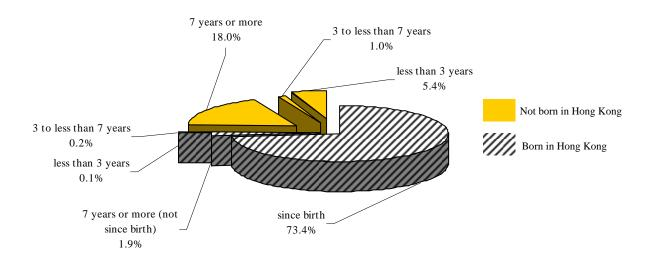
Age

Religion Status



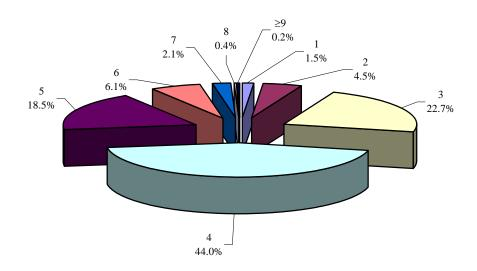
Around 69.2% of the respondents have no religious belief. Among those who have, 22.6% of them are Protestant/ Christian.

Years of Residence in Hong Kong



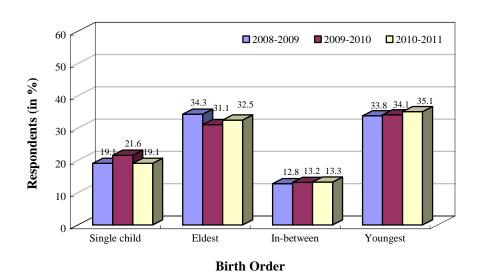
An overwhelming majority (75.6%) of the respondents were born in Hong Kong. Less than 7% of the first-degree intake students have lived in Hong Kong for less than 7 years.

Number of Family Members



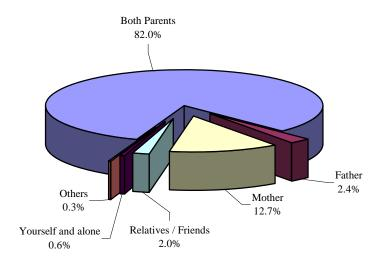
85.2% of the first-degree intake students come from a family with three to five members.

Birth Order in Family



32.5% of the respondents are the eldest child while 35.1% of them are the youngest in the family.

Sharing Accommodation with Family Members



The majority of the respondents (82%) live with both parents.

Highest Education Attainment of Parents

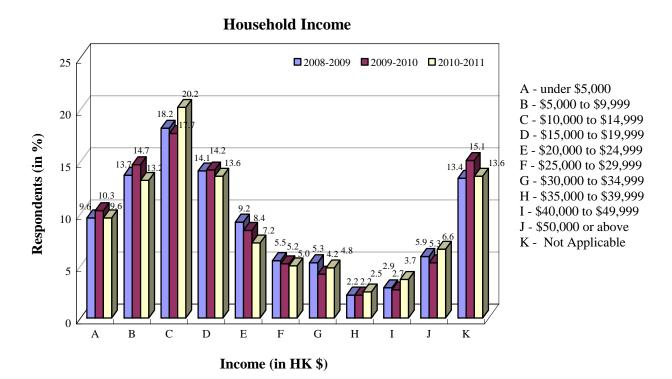
Education Level	Father	Mother
No Formal Education	8.0%	8.4%
Primary Education	35.4%	34.5%
Secondary Education/ Matriculation (F.6, F.7)	40.3%	46.3%
Post-secondary/ University	16.3%	10.8%
Total	100.0%	100.0%

Only 16.3% of fathers and 10.8% of mothers have attained post-secondary/ University education.

Parents' Occupation

Occupation	Father	Mother
Professional	9.7%	8.5%
Service worker	18.3%	12.5%
Skilled/ semi-skilled worker	18.9%	4.8%
Business proprietor/ shop owner	11.7%	3.7%
Administrator/ executive	4.4%	3.4%
Labourer	4.7%	4.2%
Hawker	0.4%	0.1%
Clerical & other support staff	2.6%	7.0%
Salesman	1.3%	2.9%
Retired/ unemployed/ housekeeper	11.1%	36.4%
Others	16.9%	16.5%
Total	100.0%	100.0%

Most fathers are skilled/semi-skilled workers (18.9%) or they work in the service sector (18.3%) and others area (16.9%) while 36.4% of their mothers are either retired, unemployed or housekeeper. 11.7% of the fathers and 3.7% of the mothers are business proprietors or shop owners.

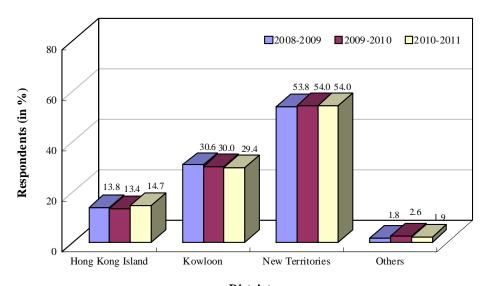


56.6% of the first-degree intake students have a monthly household income below HK\$20,000.

Distribution of Residence and Average Travelling Time

Area	District	Survey	Average Travelling Time (min.)	
Hong Kong Island	Eastern	8.3%	64.8	
	Wanchai	1.0%	51.0	
	Central & Western	2.6%	67.9	
	Southern	2.8%	72.0	
	Total/ Average	14.7%	65.7	
	Kwun Tong	8.0%	46.0	
	Wong Tai Sin	6.2%	24.0	
Kowloon	Kowloon City	7.6%	24.8	
Kowioon	Shamshuipo	3.9%	33.4	
	Yaumatei/Tsimshatsui	3.7%	32.8	
	Total/ Average	29.4%	32.6	
	Northern	6.6%	67.2	
	Sha Tin	9.2%	39.7	
	Tai Po	5.4%	51.5	
	Sai Kung	7.3%	51.5	
New Territories	Tsuen Wan	3.4%	56.6	
New Territories	Kwai Tsing	4.8%	58.0	
	Yuen Long	8.6%	78.8	
	Tuen Mun	7.2%	90.6	
	Outlying Islands	1.5%	69.5	
	Total/ Average	54.0%	62.3	
Others	Marine	0.2%	115.0	
	Not applicable	1.7%	50.0	
	Total/ Average	1.9%	57.2	
	Total/Average	100.0%	54.0	

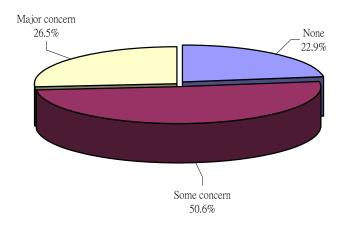
Resident District



District

54% of the first-degree intake students live in the New Territories, with a higher portion living in Sha Tin. The average travelling time (single journey from home to University) for all students is around 54 minutes.

Concern about Financing University Education

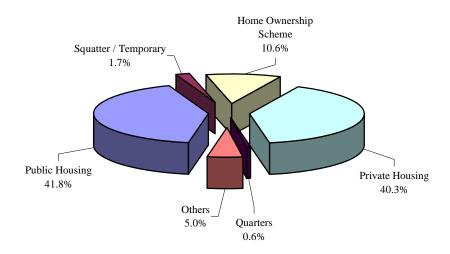


Type of Financial Support by Importance of Support

	Type of Financial Support					
Importance of Support	Family Support	Personal Savings	Part-time Job	Financial Aids	Scholarship/ Prizes	Others
20% or under	29.5%	95.8%	93.2%	57.0%	96.4%	98.7%
21-40%	12.7%	3.0%	5.1%	7.6%	1.2%	0.9%
41-60%	13.8%	0.9%	1.3%	15.1%	0.7%	0.1%
61-80%	15.2%	0.1%	0.4%	11.6%	0.6%	0.2%
81-100%	28.8%	0.2%	0.0%	8.7%	1.1%	0.1%
Total	100.0%	100.0%	100.0%	100.0%	100.0%	100.0%

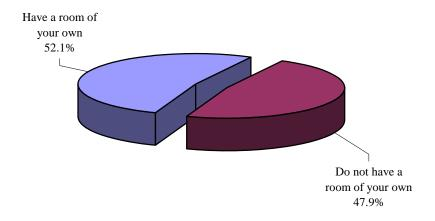
Only 22.9% of the first-degree intake students do not have concern about financing their university education. The most important source of finance for university education still comes from the family, same as previous years.

Type of Residence



52.4% of our students live in Government housing schemed flats (Government Public Housing estates and properties purchased through Government Home Ownership Scheme). This year, 55.9% of their residence has a size ranging from 200 to 599 sq.ft.

Study Place at Home



Only 52.1% of the first-degree intake students have their own room.