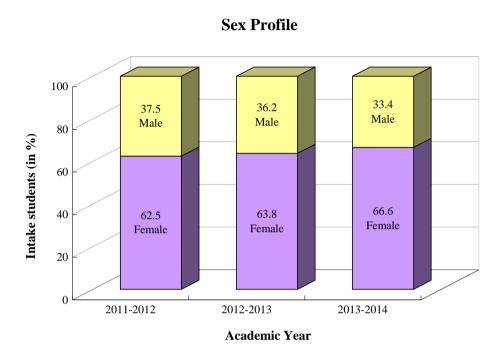
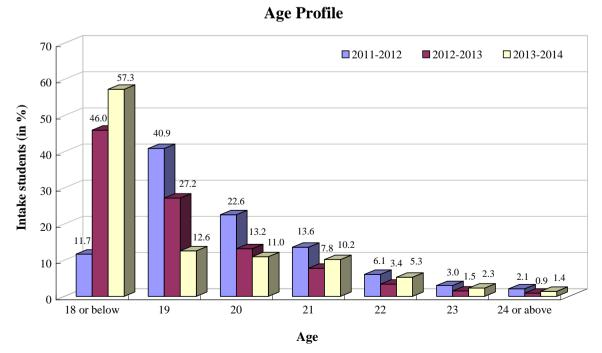
# New Student Survey in Capsule 2013-2014

This survey is conducted when first-degree intake students activate their account. A total of 1,625 students responded to the survey, representing a response rate of 92.0% (1,625 out of 1,766), compared with 85.4% of last year. Below is the summary of the data collected.

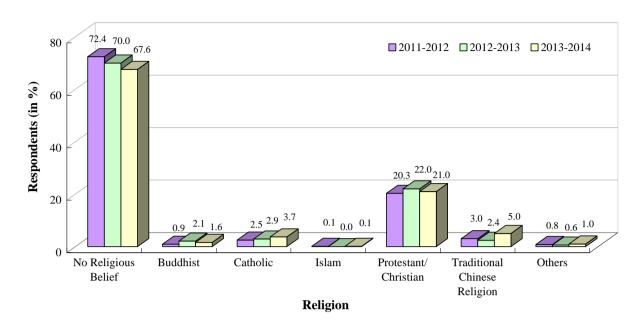


Like the past few years, the 2013-14 cohort has more female than male. The ratio of male to female is 1:1.99 (1:1.76 in 2012-13).

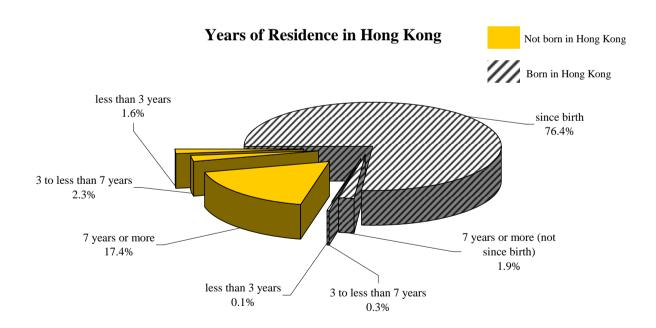


Unlike 2012-13, there is only 4-year cohort in 2013-14. The percentage of 2013-14 cohort who are aged 20 or below is 80.9% (86.4% in 2012-13).

#### **Religion Status**

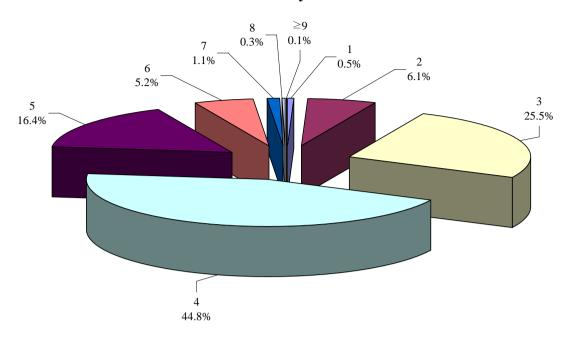


67.6% of the respondents have no religious belief. Among those who have, 21% of them are Protestant / Christian.



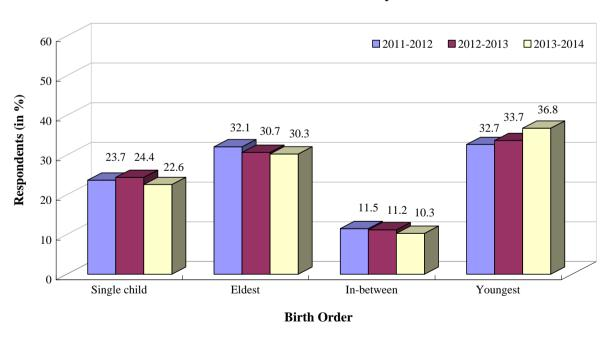
An overwhelming majority (78.7%) of the respondents were born in Hong Kong. Around 4.3% of the first-degree intake students have lived in Hong Kong for less than 7 years.

## **Number of Family Members**



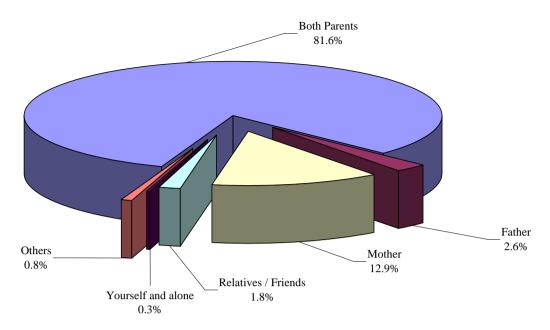
86.7% of the first-degree intake students come from a family with three to five members.

## **Birth Order in Family**



30.3% of the respondents are the eldest child while 36.8% of them are the youngest in the family.

**Sharing Accommodation with Family Members** 



The majority of the respondents (81.6%) live with both parents.

**Highest Education Attainment of Parents** 

Education Level	Father	Mother	
No Formal Education	5.1%	5.3%	
Primary Education	27.7%	26.7%	
Secondary Education / Matriculation (F.6, F.7)	50.3%	55.4%	
Post-secondary / University Education	16.9%	12.6%	
Total	100.0%	100.0%	

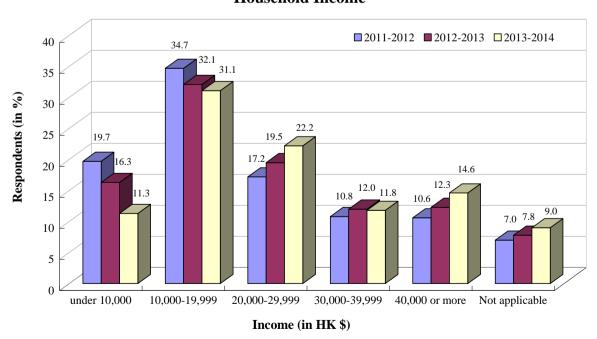
Only 16.9% of fathers and 12.6% of mothers have attained post-secondary  $\mbox{\prime}$  university education.

#### **Parents' Occupation**

Occupation	Father	Mother
Professional	8.3%	7.5%
Service worker	17.6%	11.5%
Skilled / semi-skilled worker	19.3%	3.4%
Business proprietor / shop owner	8.8%	4.0%
Administrator / executive	4.7%	4.4%
Labourer	5.2%	4.1%
Hawker	0.2%	0.4%
Clerical & other support staff	3.3%	6.7%
Salesman	2.6%	4.1%
Retired / unemployed / housekeeper	8.8%	31.8%
Others	21.2%	22.1%
Total	100.0%	100.0%

Most fathers are skilled / semi-skilled workers (19.3%) or work in the service sector (17.6%) or others area (21.2%) while 31.8% of the mothers are either retired, unemployed or housekeeper. 8.8% of the fathers and 4.0% of the mothers are business proprietors or shop owners.

#### **Household Income**

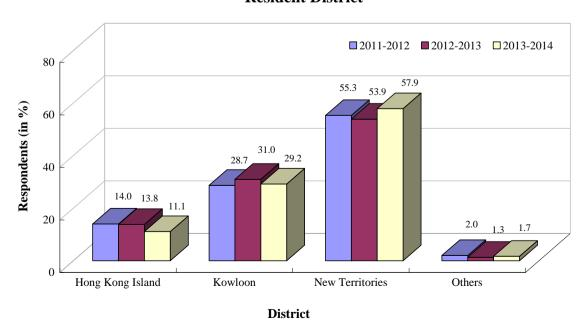


42.4% of the first-degree intake students have a monthly household income below HK\$20,000.

# Distribution of Residence and Average Travelling Time

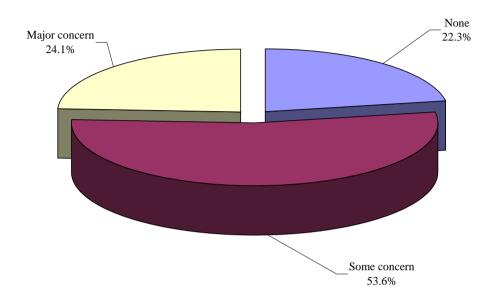
Area	District	Survey	Average Travelling Time (min.)	
Hong Kong Island	Eastern	1.8%	74.0	
	Wanchai	0.6%	58.3	
	Central & Western	6.0%	69.5	
	Southern	2.7%	85.9	
	Total / Average	11.1%	73.7	
Kowloon	Kwun Tong	2.8%	41.7	
	Wong Tai Sin	4.7%	39.9	
	Kowloon City	5.3%	39.4	
Kowioon	Shamshuipo	7.1%	28.4	
	Yaumatei/Tsimshatsui	9.4%	50.3	
	Total / Average	29.2%	40.5	
	Northern	7.1%	59.1	
	Sha Tin	4.0%	65.8	
	Tai Po	8.0%	93.9	
	Sai Kung	9.9%	90.5	
New Territories	Tsuen Wan	6.0%	71.6	
New Territories	Kwai Tsing	5.2%	59.1	
	Yuen Long	10.0%	46.7	
	Tuen Mun	6.0%	61.7	
	Outlying Islands	1.8%	80.2	
	Total / Average	57.9%	69.8	
	Marine	0.1%	135.0	
Others	Not applicable	Not applicable 1.7%		
	Total / Average	Total / Average 1.7%		
Total / Average		100.0%	62.4	

# **Resident District**



57.9% of the first-degree intake students live in the New Territories, with a higher portion living in Yuen Long and Sai Kung. The average travelling time (single journey from home to University) for all students is 62.4 minutes.

#### **Concern about Financing University Education**

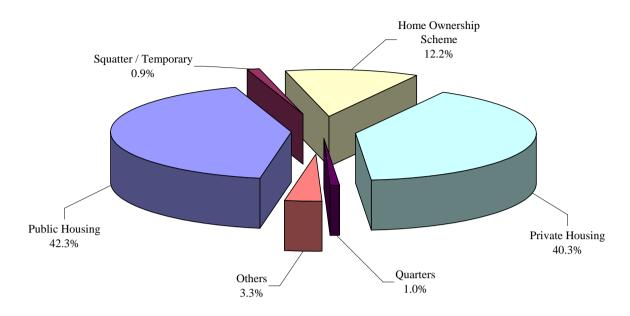


Type of Financial Support by Importance of Support

	Type of Financial Support					
Importance of	Family	Personal	Part-time	Financial	Scholarship /	Others
Support	Support	Savings	Job	Aids	Prizes	
20% or under	26.8%	95.0%	90.0%	63.4%	97.5%	99.4%
21-40%	12.1%	3.9%	7.7%	7.6%	1.4%	0.2%
41-60%	14.8%	0.8%	1.5%	12.1%	0.9%	0.3%
61-80%	17.6%	0.1%	0.4%	9.8%	0.1%	0.0%
81-100%	28.8%	0.1%	0.4%	7.0%	0.1%	0.1%
Total	100.0%	100.0%	100.0%	100.0%	100.0%	100.0%

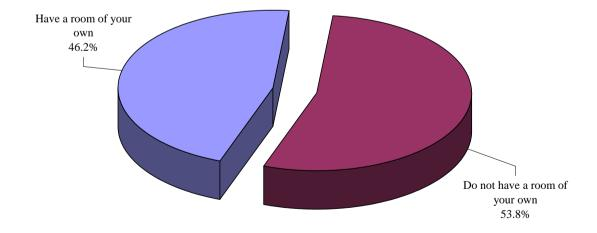
Only 22.3% of the first-degree intake students do not have concern about financing their university education. The most important source of finance for university education still comes from the family, same as previous years.

## **Type of Residence**



54.5% of our students live in Government housing schemed flats (Government Public Housing estates and properties purchased through Government Home Ownership Scheme). This year, 60.9% of their residence has a size ranging from 200 to 599 sq.ft.





Only 46.2% of the first-degree intake students have their own room.